

netz**werk** zukunfts**raum** land LE 14-20

The LEADER Approach -Adding Value

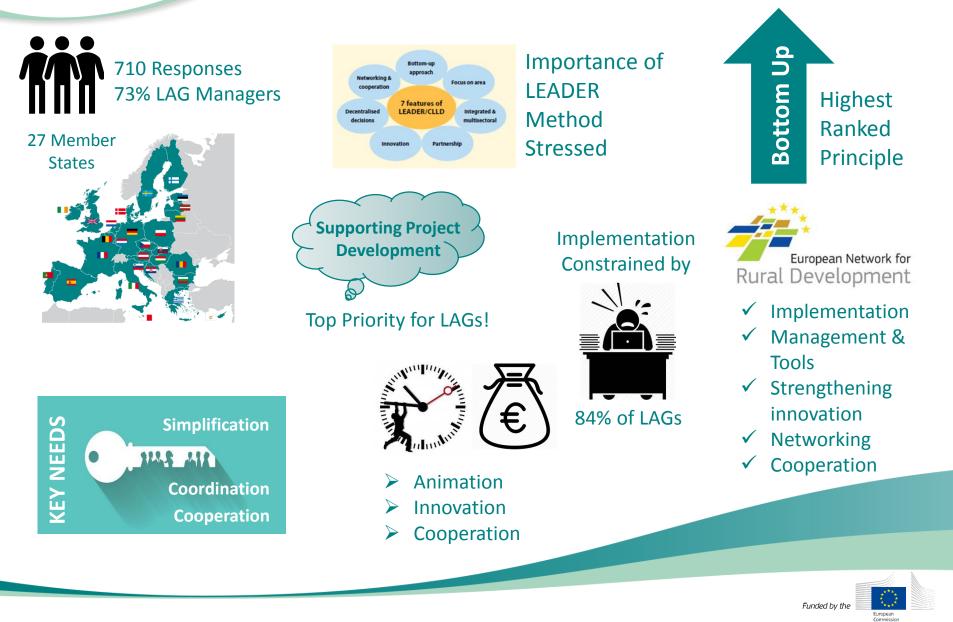
Susan Grieve, ENRD Contact Point





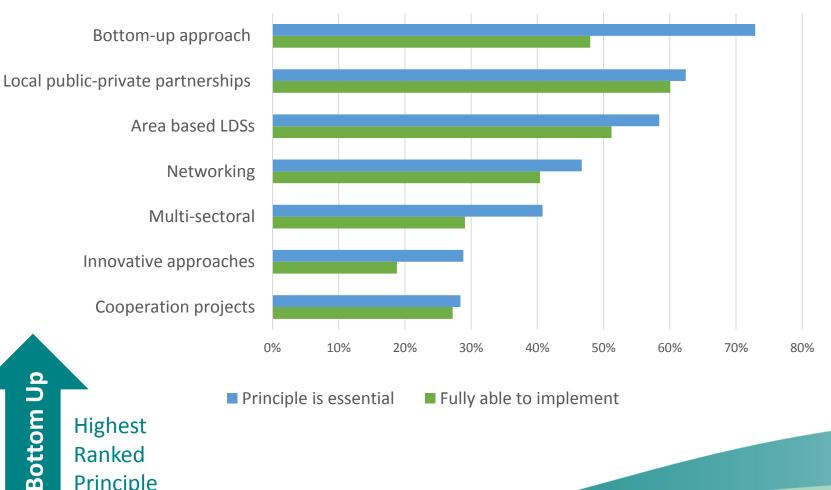


LAG Survey Highlights



LEADER Principles and Implementation





Ranked Principle

Funded by the



Implementation Constrained by

European Network for ral Development



84% of LAGs and 78% of Project holders see their ability to implement LEADER constrained by bureaucracy and admin

69% of LAG's see administration and reporting requirements limit their capacity to animate

BUT!

- 79% of LAGs are able to use qualitative criteria and local knowledge to select projects
- 66% of LAGs have overall control of setting selection criteria and defining calls for projects







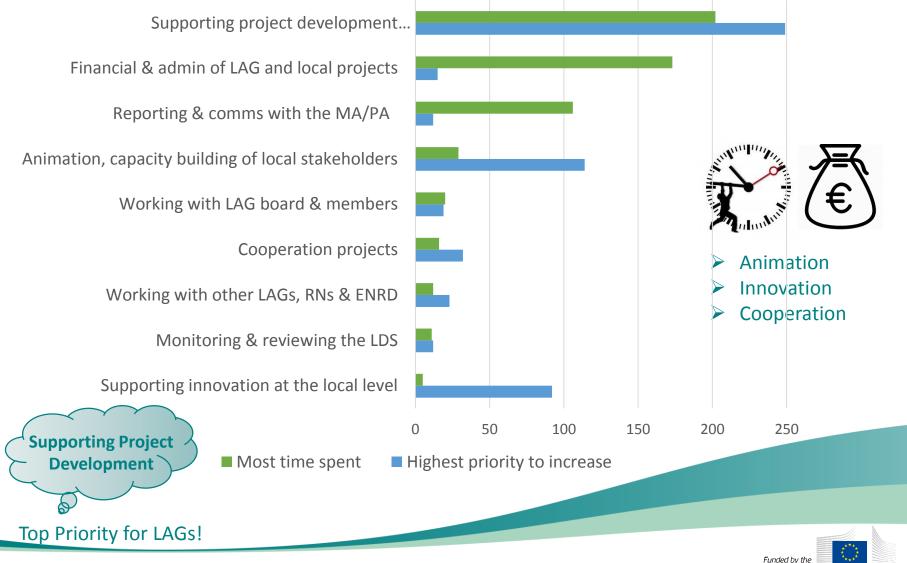
Qualitative Effects Distinct to LEADER

- ✓ ☺ Cooperating with other LAG territories;
- ✓ ☺ Directly addressing local issues and opportunities;
- ✓ ☺ Strengthening public private partnerships;
- ✓ ☺ Finding/implementing innovative solutions to local problems;
- ✓ ☺ Strengthening economic linkages among local actors;
- ✓ ☺ Improving local community social capital and cohesion;
- ✓ ⊗ Mobilising local/endogenous resources (human, physical, financial).
- \checkmark \bigcirc Very/important and achievable
- \checkmark \otimes Very/important and difficult





Comparison of Day to Day Activities and Priorities to Increase





Ways to Improve LEADER

Simpler application forms / process (53%);





Improving turnaround time on approving selected projects (39%);

Simplification, harmonisation and flexibility to support LAGs in the practical use of multi-funding (35%); and



 Better common knowledge and networking between LAGs, MA/PA & NRNs (34%).





Thank you for your attention!

www.enrd.ec.europa.eu

ENRD Contact Point Rue de la Loi / Wetstraat, 38 (bte 4) 1040 Bruxelles/Brussel BELGIQUE/BELGIË Tel. +32 2 801 38 00 info@enrd.eu

