

DIGITISATION: ECONOMIC AND SOCIAL IMPACTS IN RURAL AREAS

DESIRA: an overview

Gianluca Brunori (UNIPI)







Our point of departure

Digitalisation does not occur as the effect of 'innovation uptake' but as a transformation of a socio-technical system

Humanising digitalisation

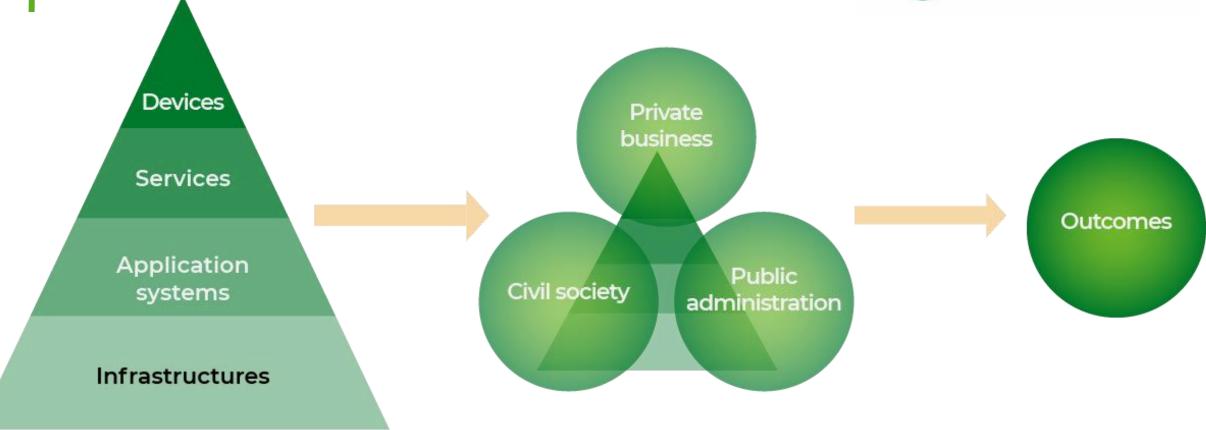


Content of the presentation

- Goals and main achievements of DESIRA
- Clarification of concepts
- The DESIRA conceptual framework
- The Inventory of digital tools
- Modelling broadband access impact on economic growth

What is the goal of DESIRA?





Improve the **capacity of society and political bodies** to respond to the challenges of digitalisation in rural areas, agriculture and forestry

Main achievements



Conceptual development

Conceptual framework

Pan-European socioeconomic assessment

SESI indicators

Education, dissemination

Capacity development

Inventory

Taxonomy

LL Training

Practice abstracts

Technology development

Virtual Research Environment

Dashboard

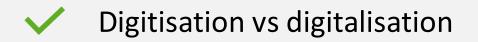
Policy influence

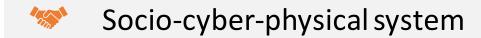
Rural Digitalisation Forum

Participation to policy conferences









- Taxonomy of game changers and of their impact
- Inventory of digital technologies
- Pan-European assessment

Digitization



Process by which analogic information is codified into numbers



Digitalisation

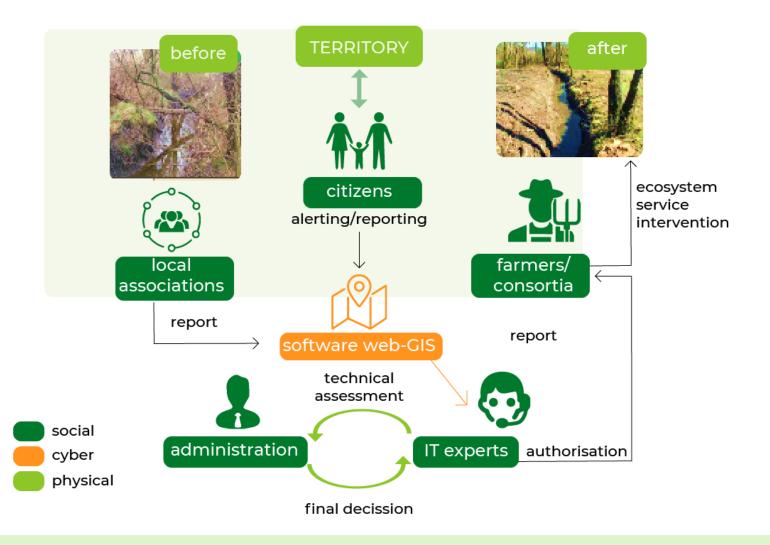


A reorganisation of human activities in relation to digitisation



Conceptual framework Studying digitalisation: Socio-cyber physical systems

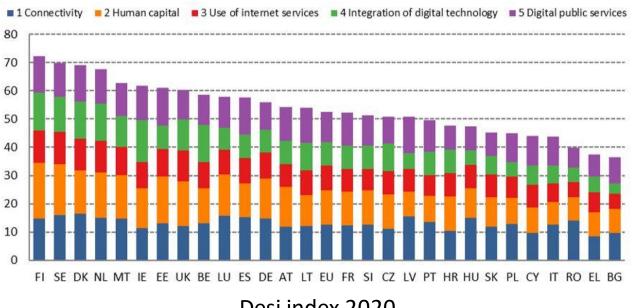




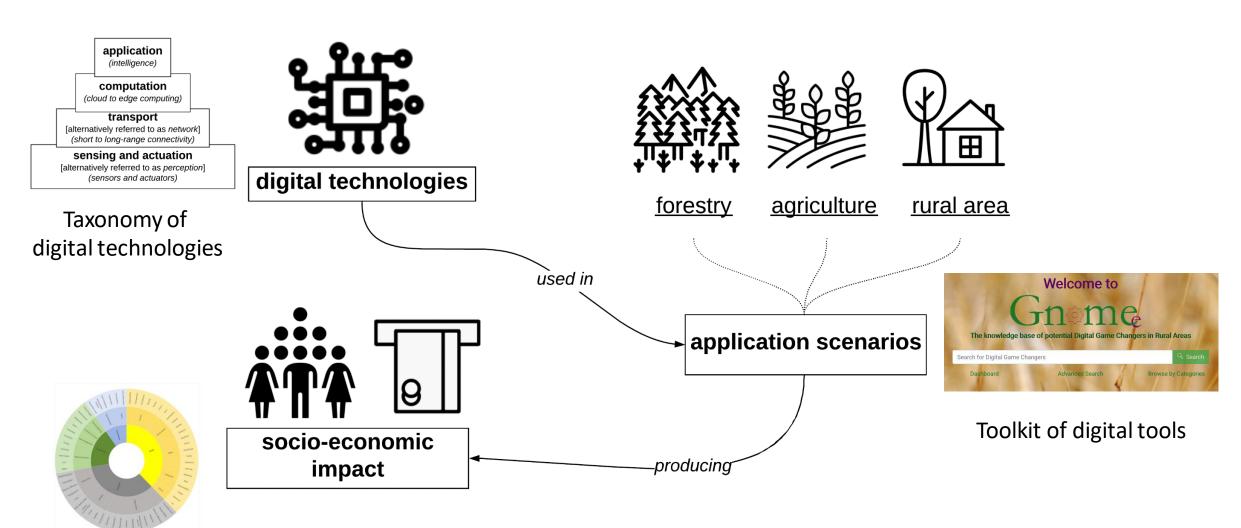


Inventory of digital tools (DGC)

Under which conditions are digital technologies game changers?



Strengthening the capacity of rural actors: the inventory of digital tools



Taxonomy of impacts

Assessing digitalisation: Living Labs



To-be system

• Use cases



Focal question





Scenario assessment

• Plausible/ desirable futures

Needs and expectations



As-is system



 Assessment of the current scps

DESIRA Living Labs





1. Oosterwold (NL)

Local markets

2. Central

Ostrobothnia (FI)

Circular economy

3. Rhineland-

Palatinate (DE)

Communication and gender

4. Rural Poland (PL)

Participation

5. <u>Latvia (LV)</u>

Digital marketing

6. Lake Constance

(DE)

Organic fuit

production

7. Austria (AT)

Wood traceability

8. North Great Plain

(HU)

SMEs in rural areas

9. Switzerland (CH)

Organic farming

10. Northern Greece

(GR)

Smart rural

communities

11. <u>Trikala (GR)</u>

Water management

12. Adriatic Region

(HR)

Tourism

13. Apennine Region

(II)

Firewood traceability

14. Tuscany (IT)

Land management

15. Andalucia (ES)

Forest fires

16. Aragon (ES)

Rural attractiveness

17. New Aquitaine

(FR)

Digital wine sector

18. Burgundy-

Franche-Comté (FR)

Agroecological

transition

19. Scotland (GB)

SMEs in rural areas

20.West Flanders

<u>(BE)</u>

Livestock production



Modelling broadband impact







ANALYSING THE IMPACT ON GROWTH

Pan-European analysis



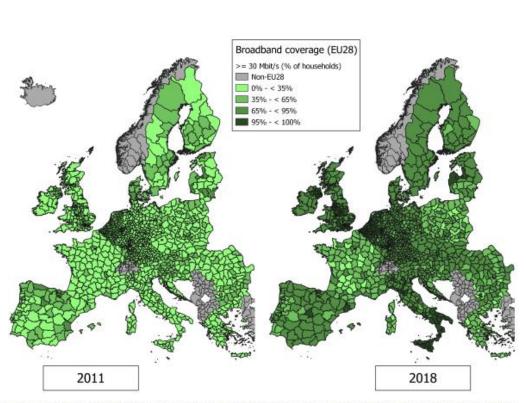
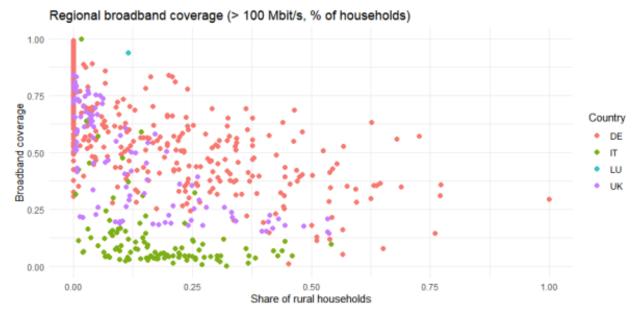


Figure 5: Broadband coverage in the EU28 (2018), as expressed by the share of households with access to connectivity speeds of at least 30 Mbps.





ANALYSIS AT NUTS3 LEVEL OF BROADBAND COVERAGE OF RURAL HOUSEHOLDS



ANALYSING THE IMPACT ON GROWTH

Uptake of societal concerns



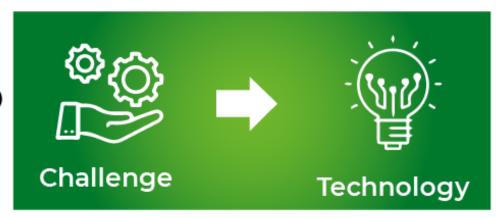
technology as an end itself

technology as the means to an end





ТО



A framework for the analysis of impact Desira



Design-related conditions

Access-related conditions

System-related conditions



DIGITISATION: ECONOMIC AND SOCIAL IMPACTS IN RURAL AREAS

Thank you & follow us online!



























































