Rural Development Programmes 2007 - 2013

Progress Snapshot 2007-2013

NIEDERSACHSEN & BREMEN - GERMANY

Basic Information:

In total the Niedersachsen and Bremen Rural Development Programme (RDP) has budgeted for 2007-2013 a total public expenditure of \in 1.6 billion (European Agricultural Fund for Rural Development and Member State contribution). At the end of 2013, \in 1.28 billion were spent out of the allocated budget (see figure 1).

Axis 1 – (Improving the competitiveness of the agricultural and forestry sector), has utilised 82% of its allocated budget.

Axis 2 – (Improving the environment and the countryside), has utilised 76% of its programmed expenditure.

Axis 3 – (Improving the quality of life in rural areas), has utilised nearly 76% of its budget.

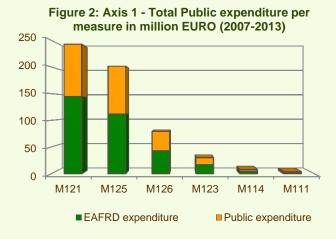
Axis 4 – (Leader) has utilised around 74% of its programmed expenditure.



Figure 1: Total Public Expenditure from 2007 to 2013 in Niedersachsen and Bremen & expenditure per Axis



Axis 1 - Improving the competitiveness of the agricultural and forestry sector



100% 80% 60% 40% 20% M121 M125 M126 M123 M114 M111

Figure 3: Axis 1 – Total public expenditure (2007-

2013) against 2007-13 budgets, main measures

Total Public expenditure (%) against 2007-2013 budgets / Regional level

The sum of programmed total public expenditure on Axis 1 places an emphasis on Modernisation of agricultural holdings (M121) and Infrastructure related to the development and adaptation of agriculture (M125), allocating to these two measures over 75% of the overall budgeted funds for Axis 1.

Analysis of the expenditure rates per measure up to 2013 shows that:

- Three measures have utilised 80-87% of their allocated expenditure, namely:
 - Modernisation of agricultural holdings (M121), 87%
 - Infrastructure related to the development and adaptation of agriculture (M125), 84% and
 - Adding value to agricultural and forestry products (M123), 80%.
- Two measures have utilised respectively 66% and 69% of their planned budgets:
 - Vocational training and information actions (M111), 66%
 - Restoring agricultural production potential (M126), 69%.
- Use of advisory services (M114) has spent 57% of its allocated funds.

Figure 3 indicates the progress of the total public expenditure of the most important measures of Axis 1 against the 2007-2013 budgets, in comparison to the National level.



NIEDERSACHSEN & BREMEN - GERMANY

Axis 2 - Improving the environment and the countryside

The sum of programmed total public expenditure on Axis 2 focuses on Agri-environment payments (M214). The measure represents the majority of the Axis 2 utilised expenditure (see figure 4) and has been allocated 20% of the total public budget programmed in the Niedersachsen and Bremen RDP for 2007-2013.

- The Restoring forestry potential and introducing prevention actions (M226) used its entire programmed budget, followed by Natura 2000 payments and payments linked to Directive 2000/60/EC (M213) and Payments to farmers in areas with handicaps, other than mountain areas (M212) that spent respectively 99% and 98% of their programmed expenditure.
- First afforestation of non-agricultural land (M223) and Non-productive investments – forestry (M227) have used each 84% and 89% of their budgets.
- First afforestation of agricultural land (M221) and Agri-environment payments (M214) have spent 73% and 71% of their planned allocation.
- Minimal expenditure has been utilised up to the end 2013 for measures 216, and 225.

Figure 5 provides an indication of the progress of the total public expenditure of the most important measures of Axis 2 against the 2007-2013 budgets, in comparison to the National level.

Figure 4: Axis 2 - Total Public expenditure per measure in million EURO (2007-2013)

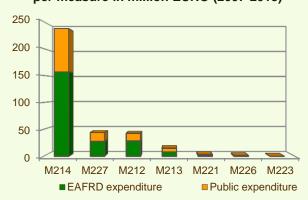
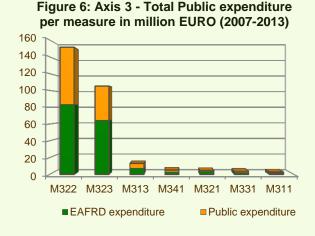


Figure 5: Axis 2 – Total public expenditure (2007-2013) against 2007-13 budgets, main



Total Public expenditure (%) against 2007-2013 budgets / National level

Axis 3 - Quality of life in rural areas and diversification of the rural economy



The sum of programmed total public expenditure on Axis 3 of the Niedersachsen and Bremen RDP focuses on Village renewal and development (M322) and Conservation and upgrading of the rural heritage (M323), which together represent 87% of the Axis budget.

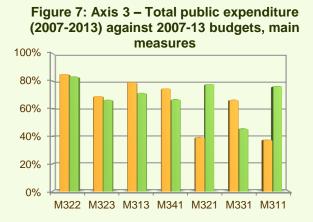
When comparing the expenditure rates per measure up to 2013 it is observed that:

- Village renewal and development (M322) has utilised 85% of its allocated funds.
- Four measures have spent 67-79% of their budgets:
 - Encouragement of tourism activities (M313), 79%
 - Skills acquisition and animation (M341), 75%
 - Conservation and upgrading of the rural heritage (M323), 69%
 - Training and information (M331), 67%.



NIEDERSACHSEN & BREMEN - GERMANY

Axis 3 - Quality of life in rural areas and diversification of the rural economy



Total Public expenditure (%) against 2007-2013 budgets / Regional level

- Basic services for the economy and rural population (M321) has used 39% of its planned allocation.
- Diversification into non-agricultural activities (M311) has spent nearly 38% of its allocated budget.

Figure 7 provides an indication of the progress of the total public expenditure of the most important measures of Axis 3 against the 2007-2013 budgets, in comparison to the National level.

Axis 4 - Leader

The Leader Axis in the Niedersachsen and Bremen RDP has allocated budget of approximately €103 million, out of which €76 million has been spent by 2013. Within the Axis, emphasis has been given to Quality of life/diversification (M413) which has been allocated the largest share of funds.

When comparing public expenditure per measure up to 2013 (figure 8), it is observed that Quality of life/diversification (M413) had the largest utilised public expenditure and has spent all of its planned budget.

It is also observed that:

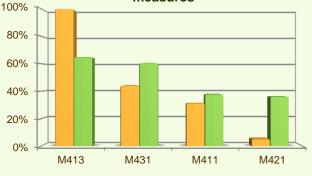
- Running the LAG, skills acquisition, animation (M431) has utilised 44% of their planned expenditure.
- Competitiveness (M411) has used 31% of its budget.
- Up to the end of 2013, minimal or no expenditure has been utilised for Implementing cooperation projects (M421) and Environment/land management (M412).

Figure 9 provides an indication of the progress of the total public expenditure of the most important measures of Axis 4 against the 2007-2013 budgets, in comparison to the National level.

per measure in million EURO (2007-2013)

Figure 8: Axis 4 - Total Public expenditure

Figure 9: Axis 4 – Total public expenditure (2007-2013) against 2007-13 budgets, main measures



Total Public expenditure (%) against 2007-2013 budgets / Regional level

Total Public expenditure (%) against 2007-2013 budgets / National level



\Progress Snapshot 2007-2013

NIEDERSACHSEN & BREMEN - GERMANY

Summary

- Within seven years of implementation, the Niedersachsen and Bremen RDP has utilised 78% (see figure 10) of the total public expenditure planned for the current Programming Period (including post Health Check and the European Economic Recovery Package modifications).
- Agri-environment payments (M214) is the measure with the highest allocated budget in the Niedersachsen and Bremen RDP. Up to 2013, it has utilised 71% of its available budget and represents 19% of the total public expenditure of the programme.
- Modernisation of agricultural holdings (M121) has the second largest budget in the Niedersachsen and Bremen RDP and the utilised expenditure is 87% of its allocated funds. M121 represents 19% of the total public expenditure of the programme.
- The third largest measure budget is for Infrastructure related to the development and adaptation of agriculture and forestry (M125) which has used 84% of its programmed total public expenditure and represents 16% of the total public expenditure of the programme.

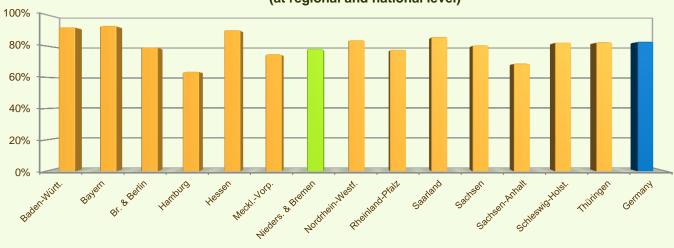


Figure 10: Progress of total public expenditure up to 2013 (at regional and national level)

Source of the data:

1) Programmed expenditures 2007-2013: RDP budget allocation following Health Check revision (December 2013)

2) Expenditures 2007-2013: DG AGRI

3) Output indicators data are available only at National level; therefore at regional level a comparison of financial implementation progress is provided between the regional RDPs.



For further detailed information on financial / physical and output indicators data please refer to the dedicated ENRD website section on Monitoring Indicators.