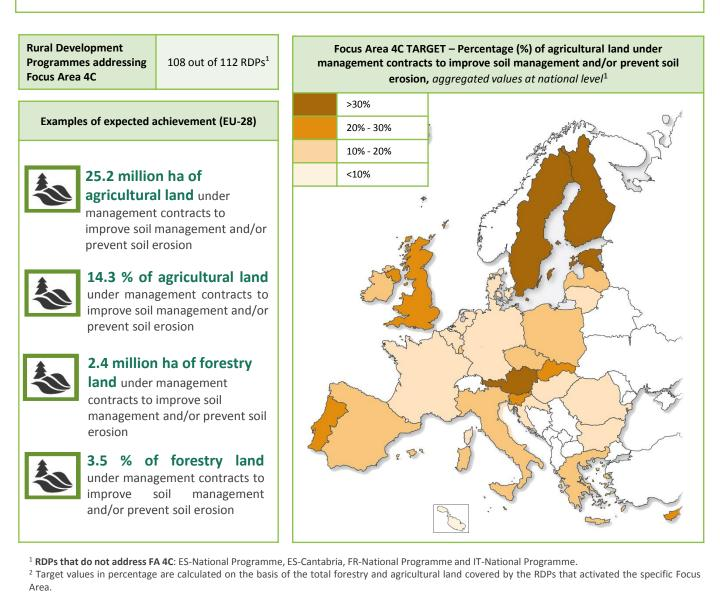


Rural Development Programmes 2014-2020: Key facts & figures FOCUS AREA 4C: Preventing soil erosion and improving soil management

## **1. Introduction**

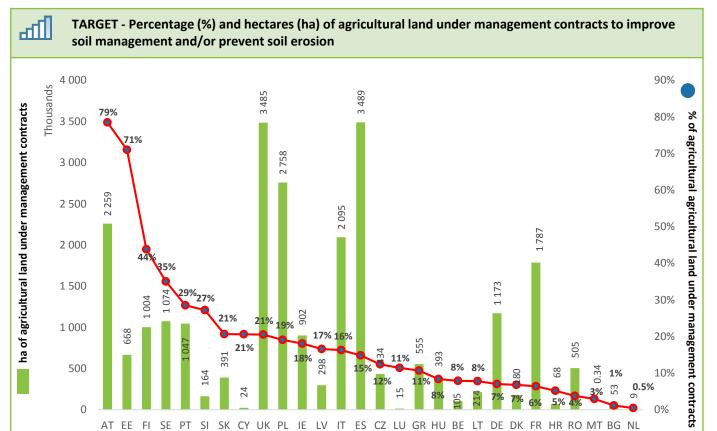
Focus Area (FA) 4C is designed to preventing soil erosion and improving soil management.

The target is to manage 14.3% of agricultural land and 3.5 % of forestry land to improve soil management and/or prevent soil erosion.



## 2.1 Expected achievements

This section provides information on the common target indicator defined for the Focus Area. Target values in percentage are calculated on the basis of the total forestry and agricultural land covered by the RDPs that activated the specific Focus Area.



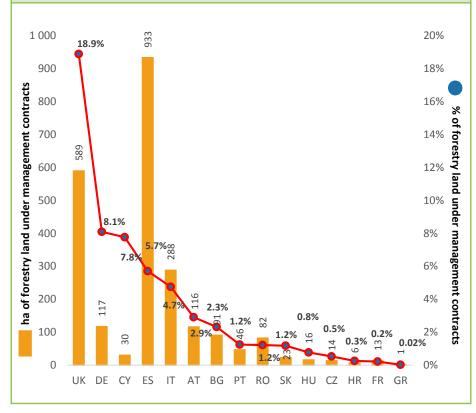
dil

## Example of programmespecific target indicators

In addition to the common targets set at EU level, Member States may set programme-specific targets which reflect their particular circumstances. An example of these indicators is provided below.

- ES-National Programme Ha restored or under restoration after forest fires or other natural disasters: 1000 ha
- DK Percentage of farms with aid for investments that improve the management of land and / or prevent soil erosion (agriculture): 3%

TARGET - Percentage (%) and hectares (ha) of forestry land under management contracts to improve soil management and/or prevent soil erosion



## 3. Additional information

Rural Development Regulation 2014-2020	Regulation (EU) № 1305/2013 of the European Parliament and of the Council on support for rural development by the European Agricultural Fund for Rural Development (EAFRD) [PDF en]
<b>RDP Summaries</b>	Developed by the ENRD, these summarise the relevant information of all the RDPs approved [here]
Priority Summary	Developed by the ENRD, these summarise the relevant information of all Priorities [Upcoming]

**Source of information:** All data presented in this summary comes from the European Commission-approved 2014-2020 Rural Development Programmes (118 RDPs in total). In this fiche, public expenditure means total public expenditure (= EAFRD + Member States matching funds + any national top-ups). Due to rounding, there may be small discrepancies between some figures presented. Data includes programme modifications until March 2016. Out of the 118 Rural Development Programmes only the 112 national and regional Programmes have been considered because National Frameworks and National Rural Network Programmes do not allocate budget on Measures. Please note that data and calculations provided do not include M20 (Technical Assistance), or M18 (Complementary payments to Croatia). Icons source: www.flaticon.com

**Disclaimer:** This document aims to provide an accessible summary of the Rural Development Priority information covering all EU-28 RDPs. The information provided should not be considered a comprehensive account of the original RDP content.

Summary version: Version 1 (Based on SFC data March 2016)

Last updated: March 2016



ENRD Contact Point Rue de la Loi, 38 Boîte n.4 - 1040 Brussels, Belgium Tel. +32 2 801 38 00 email: info@enrd.eu website: http://enrd.ec.europa.eu/

Focus Area 1A

