

Rural Development Programme (RDP) of Marche, Italy

Programma di Sviluppo Rurale 2007-2013¹

(Rural Development Programme for Marche 2007-2013)

Relevant Contact Details

Address: Servizio Agricoltura Forestazione e pesca, Via Tiziano 44, 60121 Ancona, Italy **Telephone number:** + 39 071 8063786 **Managing Authority Website:**

http://www.agri.marche.it/

Other useful links:

Rural Development Programme (RDP): http://enrd.ec.europa.eu/rural-development-policy/country-

information/italy/en/italy home en.cfm

National Strategy Plan (NSP):

http://www.reterurale.it/flex/cm/pages/Serv

eBLOB.php/L/IT/IDPagina/1145

Italian National Rural Network (NRN):

http://www.reterurale.it



Map of Marche (© European Commission)

General socio-economic situation in rural areas in the Marche region

Marche, located in the central area of Italy, has a size of 9,963 km² and a population of some 1.5 million inhabitants. The territory is characterised by inland mountains and a hilly region. Flat land lies along the Adriatic coast and the rivers. Rural areas account for 95% of the regional territory and host 81% of the population. More specifically, 65.5% of Marche is agricultural land; 21% forests; 9.5% natural areas; and, 3.9% artificial areas. The estimated regional Utilised Agricultural Area (UAA) is approximately 512,000 ha out of which 80% remains available for cereals or other crops and around 7% is used for permanent pastures and meadows. Approximately 13% of the regional UAA is for permanent cultures.

The region is characterised by a decreasing and aging population and low levels of economic activity in internal rural areas of the region. Furthermore, there is an increasing difficulty for the general public and agricultural holdings to access services; and, agricultural holdings have modest economic performance rates in terms of GSP (Gross Saleable Production). However, regional GDP per capita is in line with national average rates and disposable income per inhabitant is slightly higher than the national average. Furthermore, Marche is a popular tourist destination and the region is also rich in natural resource opportunities.

¹ Latest updated RDP, following the adoption of the Health Check and European Economic Recovery Package and additional funds from Modulation.



RDP strategic objectives

The RDP's strategic objectives are to strengthen competitiveness in the agricultural and forestry sectors; promote sustainable use of natural resources and conservation of the landscape; and, promote diversification of the rural economy and quality of life in rural areas, all of which is in line with the objectives of the Italian National Strategy Plan for rural development. Moreover, the RDP needs to respond to the requirement, for example, for qualified human capital in order to address issues of competitiveness; to address issues regarding ageing farmers and integration of younger farmers; to support the competitiveness of businesses with regards to investments and management; to valorise regional agricultural produce and the strengthen distribution of quality goods through awareness raising activities; to protect natural resources and how to balance the negative effects from agriculture; and, to help retain rural populations by favouring services concerning young people and the elderly.

In recognition of the greater emphasis now being given to the 'new challenges' facing agriculture and rural areas, the RDP was revised in 2009 to take account of additional financing provided by the CAP Health Check, Modulation/CMO Wine and the European Economic Recovery Package. This placed more emphasis on actions such as improved water management (which received 32% of the additional funds), biodiversity (18%), the production of renewable energy (26%), improved broadband internet infrastructure in rural areas (17%) and climate change action mitigation (6%).

Expected impact / outcomes of the policies

Programme result and impact were revised to take account of 2009's RDP amendments and new targets were set. These included: increasing economic growth outputs from €10 million to €11.8 million; doubling the decline in biodiversity from 3.4% to 6.8% (measured by farm bird indicators); increasing water quality by removing 0.34 kg/ha more nitrogen from regional water courses (from 5.13 kg/ha to 5.47 kg/ha), and similarly for phosphorous, reducing its water concentrations by an additional 0.27 kg/ha (from 4.17 kg/ha to 4.44 kg/ha); some 61,359 ha of high nature value areas are anticipated; and strengthening of climate change actions is expected to increase the amount of renewable energy potential provided through the RDP from 8.3 Kton to 10.25 Kton;

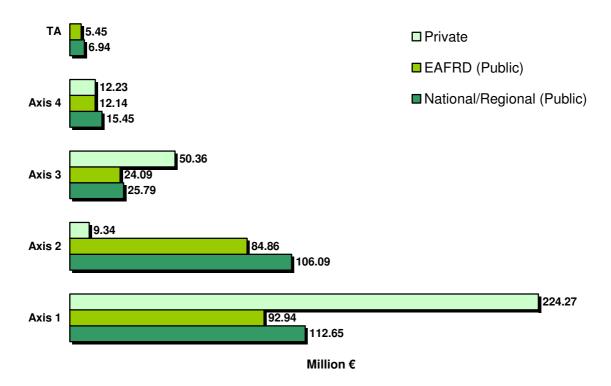
² Please note that for measures 112 and 113 no private spending has been allocated.

³ For measures 211, 212, 213, 214, 216 and 224 no private spending has been allocated.

⁴ For measure 431 no private spending has been allocated.



RDP budget breakdown by axis: Total expenditure (including national/regional + EAFRD + private funding) of € 782,626,459



The RDP budget allocations are broadly divided into four main areas of expenditure, known as axes (namely: Improving the competitiveness of the agricultural and forestry sector; Improving the environment and the countryside; Quality of life in rural areas and diversification of the rural economy; and Leader). Approximately 55% of the overall RDP budget in Marche is allocated to axis $1 \ (\le 429.87 \ \text{million})$; Approximately 25% is allocated to axis $2 \ (\le 200.29 \ \text{million})$, 13% to axis $3 \ (\le 100.25 \ \text{million})$ and 5% to axis $4 \ (\le 39.82 \ \text{million})$, with 1% available to fund Technical Assistance ($\le 12.39 \ \text{million}$).

Within axis 1, National/Regional public funding represents approximately 26% share of the axis funding; EAFRD 22%; and private funds 52%.

Within axis 2, National/Regional public funding represents approximately 53% share of the axis funding; EAFRD 42%; and private funds 5%.

Within axis 3, National/Regional public funding represents approximately 26% share of the axis funding; EAFRD 24% and private funds 50%.

Within axis 4, National/Regional public funding represents approximately 39% share of the axis funding; EAFRD 30%; and private funds 31%.

Within technical assistance, National/Regional public funding represents approximately 56% share of the technical assistance funding and EAFRD 44%.



As a consequence of the CAP Health Check and the European Recovery Package, together with the programming of additional money from Modulation/CMO Wine, the Marche region was assigned new RDP funds in 2009totalling $\[\in \] 28,611,667 \]$ (including $\[\in \] 17,167,000 \]$ of EAFRD and $\[\in \] 11,444,667 \]$ of regional/national public funds). Some $\[\in \] 3,165,000 \]$ of the additional EAFRD stems from Modulation/CMO. In addition to the new funds, $\[\in \] 2.64 \]$ million of existing EAFRD was transferred from the Technical Assistance budget to increase capacity under axes 1, 2 and 3 for works associated with the new challenges.

Axis Information

Axis 1 objectives: Improving the competitiveness of the agricultural and forestry sector

The table below provides an indication of the RDP's axis 1 priorities.

Strategic objectives	Specific objectives
Promote modernisation and innovation of businesses and	- Sustain structural modernisation of agricultural holdings
integration of production chains	 Encourage agricultural and forestry production chains
	 Favour the introduction of new products, processes and technologies, including in the agro- energy field
Develop the quality of agricultural	- Promote the development and use of high quality
and forestry production	agro-food production systems
Improve physical and	- Improve infrastructures directly connected to the
telecommunication infrastructures	development of agriculture and silviculture
Encourage entrepreneurship of	- Favour generational renewal in agricultural and
agricultural and forestry	forestry enterprises
businesses and to enhance	- Increase professionalism for entrepreneurs in the
generational renewal	agricultural and forestry sectors

Specific modifications to output-indicator targets have been made to take account of the amendments to the RDP. This includes new measure level targets such as: number of participants that successfully ended a training activity related to agriculture and/or forestry (628), GVA in supported holdings/enterprises (\in 7.5 million) and the value of agricultural production under recognised quality labels/standards (\in 156.1 million).

19.75

133

12.74 5.97

132

125

3.93

124



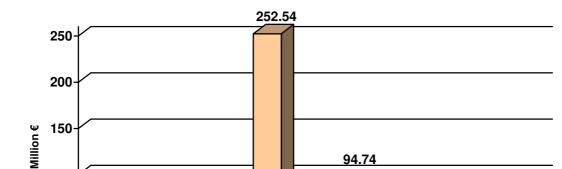
100

50

9.99 12.33

112*

111



Axis 1 indicative budget breakdown by measure: Total allocated budget (including regional/national public funds + EAFRD + private funds) of €429,869,019²

Following the 2009 RDP update, the total axis 1 budget is €429,869,019. This includes an additional €8,000,000 (€6,000,000 EAFRD + €2,000,000 national/regional public) from the 2009 changes. Of this, measure 121 received €2.4 million of new funds and the budget for measure 125 increased by €3.6 million.

121

5.69

122

Measures

123

The additional EAFRD contribution will be spent on climate change adaptation and mitigation actions (measures 121 and 124), developing the production of renewable energies (measures 121 and 124) and improving water management (measures 121 and 125).

Axis 2 objectives: Improving the environment and the countryside

11.87

114

0.33

113*

The table below provides an indication of the RDP's axis 2 priorities.

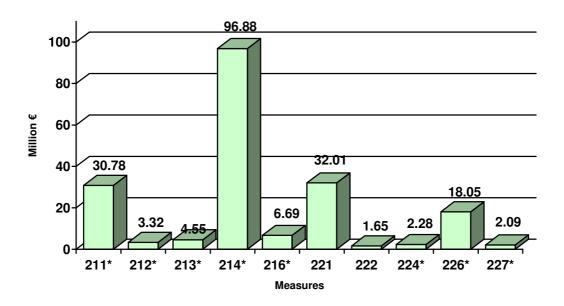
Strategic objectives	Specific objectives
Conservation of biodiversity and agricultural and forestry areas of high environmental value	 Promote protection of animal and plant biodiversity in agricultural and forestry systems Favour the adoption of organic farming and breeding techniques
Protection of water resources (in terms of quality and quantity)	- Favour the introduction of techniques to protect waters
Reduction of greenhouse gas emissions	 Maintain a qualitative and quantitative increase of regional forests Contribute to reducing gases in the atmosphere responsible for climate change
Protection of the territory	 Promote the protection and use of the landscape in Marche Favour the protection of soil by hindering erosion and



hydrological disaster

A number of key axis 2 targets were amended in 2009 to reflect the new funds and this led to an increase in anticipated outputs for areas under successful land management contributing to biodiversity and high nature value farming/forestry (which is planned to rise from 39,807 ha to 50,752 ha); improving RDP support soil quality is expanding in coverage from 55,461 ha to 58,320 ha; climate change mitigation areas are expected to extend from 3,110 ha to 4,702 ha; and RDP is now planning to protect an additional 11,461 ha of land from marginalisation and land abandonment (from 56,791 ha to 68,252 ha. Unchanged axis 2 targets include: afforestation surfaces for wood use (1,118 ha); bush surfaces designated to produce edible hypogenous fruits (956 ha); and, naturally afforested areas for public use (46 ha).

Axis 2 indicative budget breakdown by measure: Total allocated budget (including regional/national public funds + EAFRD + private funds) of €200,296,472³



Following the CAP Health Check and update of the RDP in Calabria, the total budget allocation under axis 2 is \in 200,296,472, including an additional \in 3,910,050 (\in 2,556,000 EAFRD + \in 1,354,050 national/regional public). Alterations to funding under the axis include \in 2.6 million of further EAFRD support for agri-environmental payments, under measure 214, and particularly for actions strengthening existing axis 2 operations toward biodiversity under the organic agriculture scheme.

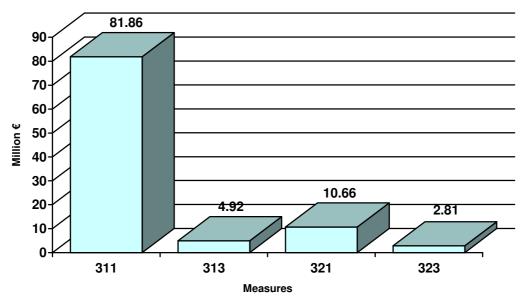
Axis 3 objectives: Quality of life in rural areas and diversification of the rural economy

The table below provides an indication of the RDP's axis 3 priorities.

Strategic objectives	Specific objectives			
Maintain and create employment opportunities and income in rural areas	 Favour diversification of rural activities and improve employment opportunities 			
Improve general conditions in rural areas for inhabitants and enterprises	- Promote the improvement of quality of life in rural areas			



Axis 3 indicative budget breakdown by measure: Total allocated budget (including regional/national public funds + EAFRD + private funds) of €100,249,743



Following the latest revision of the RDP the new total budget allocation for axis 3 is €100,249,743, including an additional €7,494,152 (€5,446,000 EAFRD + €2,048,152 national/regional public). Alterations to funding under the axis include further support for measure 311 (diversification into non-agricultural activities), which received €3 million of new EAFRD contributions to further develop the production of renewable energies. Measure 321 (basic services for the rural population) was allocated an additional €2.45 million of EAFRD (from the European Economic Recovery Package) for new broadband infrastructure in specific rural communes.

New output indicators targets were assigned to measure 321 following the additional funding allocation in 2009 and these are expected to result in 30 actions that create or enable access to broadband infrastructure, including backhaul facilities and ground equipment.

Axis 4 objectives: Leader

The table below provides an indication of the RDP's axis 4 priorities.

Strategic objectives	Specific objectives		
Strengthen local project	- Strengthen the participation of local communities in		
and management defining rural development policies			
capacity			



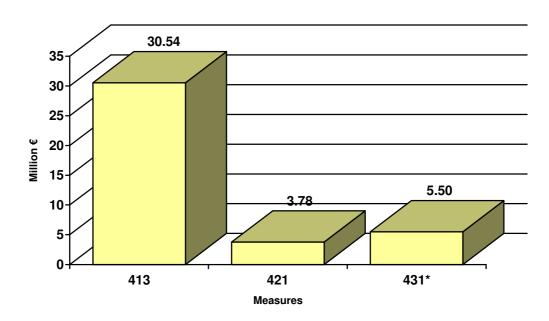
Use endogenous	-	Promote	endogenous	resources	of	rural	territories	in
resources in rural areas		Marche						

Axis 4 funding will be spent on inter-territorial cooperation and transnational cooperation. The main result target is that 176 participants successfully complete a training activity. In addition, supplementary indicators include subjects (citizens, institutional, social and economic representations) that have been contacted (45,200); and, the number of certifications of sustainable management systems (not determined).

Number of LAGs envisaged in the RDP areas as of March 2010 was five.

There were no specific target modifications in relation to axis 4 following the 2009 RDP update.

Axis 4 indicative budget breakdown by measure: Total allocated budget (including regional/national public funds + EAFRD + private funds) of €39,821,223⁴



Following the 2009 revision of the RDP the new total budget allocation for axis 4 is €39,821,223.

Monitoring and evaluation strategy

The monitoring and evaluation system is organised under the responsibility of the Managing Authority (MA) in coordination with the national monitoring and evaluation system. This allows information at national and community level to be combined. The monitoring system is responsible for the collection and transmission of data; financial monitoring; physical monitoring; procedural monitoring; acquisition, codification, validation and transfer of data; the production of periodic reports; and, information access. The evaluation is divided into ex-ante, mid-term and ex-post evaluations. Throughout the programming period an ongoing evaluation takes place during which implementation results are examined. The results from the ongoing evaluation are reported annually in the monitoring reports. The ongoing evaluation is also used for the MA to approve any modifications to the implementation of the RDP. The MA is responsible for identifying an independent evaluator for all stages of the evaluation, the collection of necessary data, the



evaluation activities that it coordinates and the quality of evaluation reports. To complement the CMEF (Common Monitoring and Evaluation Framework) indicators some additional ones for impact, result and outcome have been included.

Communication and publicity

The overall objectives are to inform all potential beneficiaries about the opportunities offered by the RDP and how to access any such opportunities; guarantee as far as possible transparency when utilising public resources by ensuring a wide dissemination of programme information regarding its procedures; use easy and efficient communication and participation tools; communicate to the general public the aims and strategies of the EU; and, improve the internal and external communication effectiveness and efficiency between all interested parties with regards to the implementation of the RDP. Target groups include potential beneficiaries; beneficiary representatives; communication intermediaries; and, institutional bodies. Tools include the regional website (www.agri.marche.it); popular press and other media; press conferences; information desks; meetings, workshops and seminars; articles in the regional MARCHE periodical; medial and multi-media products; and, other communication and experimental tools.



Annex I – Measures

Measures selected by the RDP Measures selected by the updated RDP

4 0	111	Vocational training and information actions		
0	Promoting knowledge and	112	Setting up of young farmers	
ess or	improving	113	Early retirement	
ct g	human potential	114	Use of advisory services	
ve	,	115	Setting up of management, relief and advisory services	
₩ =		121	Modernisation of agricultural holdings	
str		122	Improvement of the economic value of forests	
r e	Restructuring	123	Adding value to agricultural and forestry products	
£ 5	and developing		Cooperation for development of new products, processes and	
e e	physical potential	124	technologies in the agriculture and food sector and in the forestry	
ᇘᆍ	and promoting innovation		sector	
ng Ja	IIIIOVALIOII	125	Infrastructure related to the development and adaptation of	
iz Si			agriculture and forestry	
5 2	- " · ·	126	Restoring agricultural production potential	
dr ric	Quality of	131	Meeting standards based on Community legislation	
I. I. I. I.	agricultural production and	132	Participation of farmers in food quality schemes	
Axis 1 - Improving the competitiveness of the agricultural and forestry sector	products	133	Information and promotion activities	
is	Transitional	141	Semi-subsistence farming	
Α×	measures	142	Producer groups	
	,,,,,,,,,,,,,,,,,,,,,,,,,,,,,,,,,,,,,,,	143	Providing farm advisory and extension services	
		211	Natural handicap payments to farmers in mountain areas	
9 0	Sustainable use	212	Payments to farmers in areas with handicaps, other than mountain areas	
Axis 2 - Improving the environment and the countryside	of agricultural	213	Natura 2000 payments and payments linked to Directive 2000/60/EC	
gu a	land	214	Agri-environment payments	
an id			215	Animal welfare payments
nt ys		216	Non-productive investments	
! - Improvin onment and countryside		221	First afforestation of agricultural land	
F E 5		222	First establishment of agroforestry systems on agricultural land	
- 2 <u>-</u> 5		223	First afforestation of non-agricultural land	
is i	Sustainable use	224	Natura 2000 payments	
er &	of forestry land	225	Forest-environment payments	
		226	Restoring forestry potential and introducing prevention actions	
		227	Non-productive investments	
<u>ب</u> د د	51 15	311	Diversification into non-agricultural activities	
/ d	Diversify the	312	Support for business creation and development	
lity are cat al	rural economy	313	Encouragement of tourism activities	
Quality of ural areas rsification e rural	Improve the	321	Basic services for the economy and rural population	
Quality ural are resificat re rural	quality of life in	322	Village renewal and development	
s 3 - Quali in rural an diversifica of the rura economy	rural areas	323	Conservation and upgrading of the rural heritage	
s ir di		331	Training and information	
Axis 3 life in and div of t	and diversify the rural areas The interpolation of the rural economy Improve the quality of life in rural areas The interpolation of the rural areas The interpolation of the rural areas in rural areas The interpolation of the rural areas in		Skills-acquisition and animation measure with a view to preparing and	
∀ – ē			implementing a local development strategy	
	Implementing	411	Competitiveness	
er -	local	412	Environment/land management	
Axis 4 - Leader	development strategies	413	Quality of life/diversification	
E &	42		Implementing cooperation projects	
		431	Running the local action group, skills acquisition, animation	